12 Week Paris Ancaster Program

Training Plan Guidelines

- Each day has a specific workout prescription based on your Power zone from your Functional Threshold Power (FTP) or time in heart rate or perceived exertion zones and at a specific cadence
- Every ride should start the same way as follows:

5 min Z1 (in a light gear i.e. small ring on road bike, light gear on MTB)

10 min Z2 (usually also in small ring or light gear)

Stretch

5 min Z2

After you have completed the 20 min warmup you begin the outlined workout. The warmup <u>is</u> included in the total time for the ride.

- After you are done the prescribed pieces/intervals the remainder of your ride should as much as possible be in Z2.
 For rest between intervals and pieces ride in low Z2 in an easy gear (small ring on road bike, light gear on MTB)
- When you are riding in Z2 it is assumed that occasionally on climbs and in strong winds you may get into Z3. Attempt to get back into Z2 as soon as possible.

- As a general rule you should have a cadence of 90rpm. For an average rider this will mean you will use the big ring with little wind or with a tail wind and a lighter gear on the MTB with a headwind or on hilly terrain.
- Z4 intensity, sprints and power pieces should be done in the big ring unless on a hill. Spin pieces will usually be done in the small ring or lighter gear on the MTB.
- Every ride should finish the same way as follows:

5 min Z2 (small ring or lighter gear on the MTB)
5 min Z1 (small ring or lighter gear on the MTB)
This time does count toward total ride time as did the warm up.

Appendix 1 Anaerobic Threshold Heart Rate or FTP Power Field Test and Zone Calculation

Perform a 20 min pre test warmup as follows:

5 min Z1 (in a light gear i.e. small ring on road bike, lighter gear on the MTB)

10 min Z2 (usually small to medium size gear)

Stretch

5 min Z3

After you have completed the 20 min warmup spin easy in Z1 For 2 minutes to allow your heart rate to come down

Start the time trial test in the big chain ring from a complete standstill or from a moderate spin on the fluid or smart trainer

The test is a 20 minute all out effort, as if in a 20 minute road or mountain time trial race.

For heart rate Time your test for the first 5 minutes, but do not start your heart rate monitor until after the first 5 minutes of the test. After 5 minutes start your heart rate monitor to enable it to calculate average heart rate. (You will be calculating the average heart rate only on the final 15 minutes of the 20 minute test).

As soon as the test is finished, stop your heart rate monitor and get your average heart rate reading.

Your average heart rate for the 15 minutes will equate to your anaerobic threshold heart rate

For FTP you want the power for the entire 20 minutes. Take your best 20 minute power average from the test and divide it by 104% to determine your Functional Threshold Power (FTP)

After the test ensure you spin in a light gear in Z2

For the calculation of your zones your result is your anaerobic threshold or FTP Simply calculate your zones as a percentage of your threshold or FTP

HEART RATE SYSTEM OF TRAINING INTENSITY CATEGORIES

Intensity Category	Duration as Training (minutes)	Intensity Explanation	Heart Rate Zone	Goals of Intensity	Practical Examples
Zone 1	>45	Enjoyable, little or no pressure on peddles	Less than 72% of Anaerobic Threshold	Regenerati on Enjoyment Technique	Bike Walk Rest Day
Zone 2	>45	Medium Pace Talking is easy	72-84% of Anaerobic Threshold	Basic Endurance Maintenanc e	Base Miles Long Slow Distance
Zone 3	30-90	Talking is moderately difficult	85-93% of Anaerobic Threshold	Fat/Carbo mix High Intensity Aerobic	30 minute session
Zone 4	5-10	Talking is possible but very difficult Time Trial Pace	94-100% of Anaerobic Threshold	Increase Anaerobic Threshold Time Trial Feeling	5-10 minute sessions
Zone 5	2-4	Talking Is Nearly Impossible	101-107% of Anaerobic Threshold	Race Speed Feeling Ability to Jump/Bridg e	2-4 minute Interval 3000m pursuit
Zone 6	45s-2min	All out Talking not possible	101%+	Lactate Tolerance Anaerobic Capacity	Ladders

POWER ZONES BASED ON FTP

Intensity Category	Duration as Training (minutes)	Intensity Explanation	Heart Rate Zone	Goals of Intensity	Practical Examples
Zone 1	>45	Enjoyable, little or no pressure on peddles	Less than 55% of FTP	Regenerati on Enjoyment Technique	Bike Walk Rest Day
Zone 2	>45	Medium Pace Talking is easy	55-75% of FTP	Basic Endurance Maintenanc e	Base Miles Long Slow Distance
Zone 3	30-90	Talking is moderately difficult	75-90% of FTP	Fat/Carbo mix High Intensity Aerobic	30 minute session
Zone 4	5-10	Talking is possible but very difficult Time Trial Pace	91-105% Of FTP	Increase Anaerobic Threshold Time Trial Feeling	5-10 minute sessions
Zone 5	2-4	Talking Is Nearly Impossible	106-120% Of FTP	Race Speed Feeling Ability to Jump/Bridg e	2-4 minute Interval 3000m pursuit
Zone 6	45s-2min	All out Talking not possible	121% + Of FTP	Lactate Tolerance Anaerobic Capacity	Ladders 30 second intervals

Appendix 2 Rate of Perceived Exertion Training Plan Guidelines

- If you choose not to use heart rate or power you can train based on rate of perceived exertion as follows.
- Each day has a specific workout prescription based on your perceived exertion zones
- Every ride outside should start the same way as follows:

5 min 4-5 exertion (out of 10) (in a light gear i.e. small ring on road bike, middle ring on MTB)

10 min 5-6 exertion (out of 10) (usually also in small or middle ring)

Stretch

5 min 5-6 exertion (out of 10)

After you have completed the 20 min warmup you begin the outlined workout. The warmup <u>is</u> included in the total time for the ride. RPE = Rate of Perceived Exertion

- After you are done the prescribed pieces/intervals the remainder of your ride should as much as possible be between 6-7 RPE. For rest between intervals and pieces ride at 5-6 RPE in an easy gear
- When you are riding at 6-7 RPE it is assumed that occasionally on climbs and in strong winds you may get up to 8 RPE Attempt to get back down to 6-7 RPE as soon as possible
- Every ride outside should finish the same way as follows:

5 min RPE 5-6 5 min RPE 4-5

This time does count toward total ride time as did the warm up.

RPE SYSTEM OF TRAINING INTENSITY CATEGORIES

Intensity	Duration as	Intensity	Exertion	Goals of	Practical
Category	Training (minutes)	Explanation	Rating on a scale of 1-20	Intensity	Examples
Zone 1	>45	Enjoyable, little or no pressure on peddles	1-4	Regeneration Enjoyment Technique	Active Recovery Rest Day
Zone 2	>45	Medium Pace Talking is easy	5-6	Basic Endurance Maintenance	Base Miles Long Slow Distance
Zone 3	30-90	Talking is moderately difficult	7	Fat/Carbo mix High Intensity Aerobic	30 minute session
Zone 4	5-20	Talking is possible but very difficult Time Trial Pace	8	Increase Anaerobic Threshold Time Trial Feeling	5-10 minute sessions
Zone 5	2-4	Talking Is Nearly Impossible	9	Race Speed Feeling Ability to Jump/Bridge	2-4 minute Interval 3000m pursuit
Zone 6	45s-2min	All out Talking not possible	10	Lactate Tolerance Anaerobic Capacity	Ladders

	Monday	Tuesday	Wed.	Thursday	Friday	Saturday	Sunday
Total Hours: 6:00 4:00 Bike 2:00 Strength Week 1	1:00 Total Body and Core Coordination 3x12	OFF	1:00 4*5 minute Z3 spin pieces 110 rpm 1:1 work to rest ratio	1:00 Total Body and Core Coordination 3x12	OFF	1:30 5*5 minute Z3 regular rpm (90) 1:1 work to rest ratio	1:30 8*30 second intervals at 180-220% of FTP or Z6 HR or RPE Do intervals every 5 minutes.
Total Hours: 7:30 5:30 Bike 2:00 Strength Week 2	1:00 Total Body and Core Coordination 3x12	1:00 4*5 minute Z3 spin pieces 110 rpm 1:1 work to rest ratio	1:30 8*20 second sprints at 220-250% of FTP or Z6 HR or RPE Do intervals every 5 minutes.	1:00 Total Body and Core Coordination 3x12	OFF	1:30 3*10 minute Z3 regular rpm (90) Ride 5 minutes Z2 between efforts.	1:30 8*30 second intervals at 180-220% of FTP or Z6 HR or RPE Do intervals every 5 minutes.
Total Hours: 7:30 5:30 Bike 2:00 Strength Week 3	1:00 Total Body and Core Coordination 3x12	1:00 4*5 minute Z3 spin pieces 110 rpm 1:1 work to rest ratio	1:30 8*30 second intervals at 180-220% of FTP or Z6 HR or RPE Do intervals every 5 minutes.	1:00 Total Body and Core Coordination 3x12	OFF	1:30 3*5 minute Z3 power pieces 65-70 rpm 2*5 minute Z3 spin pieces 110 rpm. 1:1 work to rest ratio	1:30 8*30 second intervals at 180-220% of FTP or Z6 HR or RPE Do intervals every 5 minutes.
Total Hours: 6:00 4:00 Bike 2:00 Strength Week 4 Regen Week	1:00 Total Body and Core Coordination 3x12	OFF	1:00 2*10 minute Z3 regular rpm (90) 1:1 work to rest ratio	1:00 Total Body and Core Coordination 3x12	OFF	1:30 Z2 Basic Endurance higher Rpm 95-100	1:30 8*30 second intervals at 180-220% of FTP or Z6 HR or RPE Do intervals every 5 minutes.
Total Hours: 8:00 6:00 Bike 2:00 Strength Week 5	1:00 Total Body and Core Hypertrophy 12-10-8	1:30 4*5 minute Z3 regular rpm (90) 1:1 work to rest ratio	1:30 8*30 second intervals at 180-220% of FTP or Z6 HR or RPE Do intervals every 5 minutes.	1:00 Total Body and Core Hypertrophy 12-10-8	OFF	1:30 3*5 minute Z3 power pieces 65-70 rpm 2*5 minute Z3 spin pieces 110 rpm. 1:1 work to rest ratio	1:30 8*30 second intervals at 180-220% of FTP or Z6 HR or RPE Do intervals every 5 minutes.

Total	I						
Hours: 8:00 6:00 Bike 2:00 Strength Week 6	1:00 Total Body and Core Hypertrophy 12-10-8	1:30 5*5 minute Z3 spin pieces 110 rpm 1:1 work to rest ratio	1:00 FTP Test Adjust zones after test. OR 1:30 5*5 minute Z4 regular rpm (90) 1:1 work to rest ratio	1:00 Total Body and Core Hypertrophy 12-10-8	OFF	1:30 8*20 second sprints at 220-250% of FTP or Z6 HR or RPE Do intervals every 5 minutes.	2:00 6*5 minute Z4 regular rpm (90) 1:1 work to rest ratio
Total Hours: 8:30 6:30 Bike 2:00 Strength Week 7	1:00 Total Body and Core Hypertrophy 12-10-8	1:30 5*5 minute Z3 spin pieces 110 rpm 1:1 work to rest ratio	1:30 5*5 minute Z4 regular rpm (90) 1:1 work to rest ratio	1:00 Total Body and Core Hypertrophy 12-10-8	OFF	1:30 2*15 minute Z3 regular rpm (90) Ride 10 minutes Z2 between efforts.	2:00 6*5 minute Z4 regular rpm (90) 1:1 work to rest ratio
Total Hours: 8:30-9:00 6:30-7:00 Bike 2:00 Strength Week 8	1:00 Total Body and Core Power 10-8-6	1:30 5*5 minute Z3 spin pieces 110 rpm 1:1 work to rest ratio	1:30 3*10 minute Z4 regular rpm (90) Ride 5 minutes Z2 between efforts.	1:00 Total Body and Core Power 10-8-6	OFF	1:30 8*20 second sprints at 220-250% of FTP or Z6 HR or RPE Do intervals every 5 minutes.	2:30 (2:00 Indoors) 4*10 minute Z4 regular rpm (90) Ride 5 minutes Z2 between efforts.
Total Hours: 6:00 4:00 Bike 2:00 Strength Week 9 Regen Week.	1:00 Total Body and Core Power 10-8-6	OFF	1:00 2*5 minute Z3 power pieces 65-70 rpm 2*5 minute Z3 spin pieces 110 rpm. 1:1 work to rest ratio	1:00 Total Body and Core Power 10-8-6	OFF	1:30 Z2 basic endurance higher rpm 95-100	1:30 3*10 minute Z4 regular rpm (90) Ride 5 minutes Z2 between efforts.

Total							
Hours: 8:30-9:00 6:30-7:00 Bike 2:00 Strength Week 10	1:00 Total Body and Core Power 10-8-6	1:30 Z2 basic endurance higher rpm 95-100	1:00 FTP Test Adjust zones after test. OR 1:30 3*10 minute Z4 regular rpm (90) Ride 5 minutes Z2 between efforts.	1:00 Total Body and Core Power 10-8-6	OFF	1:30 8*20 second sprints at 220-250% of FTP or Z6 HR or RPE Do intervals every 5 minutes.	3:00 (2:30 Indoors) 3*15 minute Z4 regular rpm (90) Ride 10 minutes Z2 between efforts.
Total Hours: 7:00 6:30 Bike 0:30 Core Week 11 Taper	0:15 Core	1:30 2*15 minute Z4 regular rpm (90) Ride 10 minutes Z2 between efforts.	1:00 Z2 basic endurance higher rpm 95-100 0:15 Core	1:00 6*20 second sprints at 220-250% of FTP. Do intervals every 5 minutes.	OFF	1:30 Z2 basic endurance higher rpm 95-100	1:30 3*10 minute Z4 regular rpm (90) Ride 5 minutes Z2 between efforts
Total Hours: Week 12 Taper	0:15 Core	1:30 5*5 minute Z4 regular rpm (90) 1:1 work to rest ratio	1:00 Z2 basic endurance higher rpm 95-100 0:15 Core	1:00 4*5 minute Z3 spin pieces 110 rpm 1:1 work to rest ratio	OFF	1:00 Race Prep 2*8 minutes. First 5 minutes Z3, last 3 minutes Z4. Remainder or ride in fairly strict Z2.	Paris To Ancaster!! Warm up with 5 min Z1 5 min Z2 3 min Z3 2 min Z4 2 min Z2

Strength and Conditioning Plan Guidelines

- For Total Body and Strength programs start with a 10 minute cardiovascular warm-up (bike, cross trainer, fast paced walking on treadmill etc.)
- Each workouts is based on sets of exercises and repetitions.
 When you perform 12 repetitions of a squat you have just completed one set of 12 reps. If you repeat the 12 squats 3 times that is 3 sets of 12 reps.
- Rest between sets is time taken between each set. This time is usually 45 seconds – 1.5 minutes. Take this time to change the weights, take a drink and prepare for the next set
- A superset is when two exercises are done back to back. After completing both exercises you take a small 20 second rest. For example if you did a superset with squats and ball crunches you would do 1 set of squats, immediately do 1 set of crunches then take a 20 second break and repeat
- If you are doing weights for the first time START LIGHT. When in doubt go even lighter than you would normally consider. Athletes often will get very sore after their first couple strength sessions unless they temper their enthusiasm and start light.
- Reps in reserve is meant to help you start fairly light. Reps in reserve means the number of reps you could have completed in good form when you stop the exercise. For instance if you are doing 12 reps of squats with 3 reps in reserve this means you are picking a weight that you could fairly easily perform 15 times, but you stop at 12. After your 12 rep you feel like you could still do 3 more.

- Tempo is the speed of the exercise. A tempo of 3-0-2 means it takes 3 seconds for the eccentric (muscles lengthening or releasing), there is 0 pause and then it takes 2 seconds for the concentric motion (muscles shortening). For example a squat done at 3-0-2 means it takes 3 seconds to lower, there is 0 pause at the bottom and it takes 2 seconds to come up. Another example would be a Lat Pulldown done at 3-0-2. This means it takes 3 seconds to let the bar up, 0 pause at the top and 2 seconds to bring the bar down
- Always perform exercises in good form. Never sacrifice form for weight.

Strength & Conditioning Program-Coordination


Exercise	Sets	Reps	Rest Between sets	Reps in Reserve	Tempo
Squats	3 Sets	12 Reps	45 seconds	3 1 st week 2 2 nd week 1 3 rd week O 4 ^{th&} 5 th wk	302



Leg Press 3 Sets 12 Reps (Single Leg)



Superset Same 302





Superset 2 sets of Ball Burpees 10-12 reps between leg press sets





Prone Leg Curl 3 sets 12 Reps Superset Same 302 (Single leg)





Superset Leg Curl and Calf Raise. 30 seconds rest after each superset

Standing Calf Raise

3 sets

12 Reps

Superset

Same


202



Chest Fly 302

3 sets

12 Reps



45 seconds

Same as

Above





Seated Row 3 sets 12 Reps Superset Same 3-0-2





Superset 2 sets of Back Extensions 8-10 Reps





Biceps Dumbell Curl 3 sets

12 Superset

Same

302





Superset Bis and Tris

Triceps Rope 3 sets
Pressdown

12 Reps

Superset

Same

302





Cross Over 3 sets 12-max repsSuperset with walkout Crunch





Walkout 2 sets 6-8 Reps Superset with Cross over crunch





Roll Outs 2 sets 10-15 reps Rest 45 seconds





Total Body Hypertrophy Phase

Exercise Sets Reps Rest Reps in Tempo Between sets Reserve

Squats 3 Sets 12-10-8 1 minute 1-2 302



Leg Press (single leg)



12-10-8 1:00

Same as Above 302





Hip Flexor Knee Ups

3 sets 12-10-8

1 minute Same as 3-0-2 Above





Superset 2 sets of Ball Shoulder Balance 4x5 second hold





Stiff Legged Deadlifts 3 sets 12-10-8 1:00 min Same 3-0-2





Ball Pushups 3 sets Max Superset Same 2-0-2





Superset Push ups & Dumbell Back row. 30 seconds rest after each superset

Prone Bench Dumbell 3 sets 12-10-8 Superset Same 3-0-2 Back Row





Barbell Biceps Curl 3 sets 12-10-8 Superset Same as 302 Above





Superset Bis and Tris

Bench Dips 3 sets 12 Superset Same as 202 Above





V Sits 2 sets 8-10 Rest 45 seconds





2 point bridge 2 sets 20 second hold Rest 45 seconds each side






Total Body Power Phase

Exercise Sets Reps Rest Reps in Tempo Between sets Reserve

Squats 3 **Sets** 12-10-8 1 minute 1-2 302








10-8-6 Superset Same 301





Superset 2 sets of advanced ball burpees 5-6 reps each side





Jump Squats

3 sets 12 reps

1 minute Same .5-0-.5





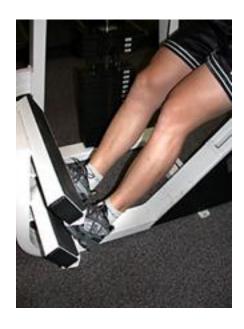
Prone Leg Curl 3 sets 10-8-6 Superset Same as 3-0-2 (single Leg) Above






Superset Prone Leg Curl and Calf Raise

Calf Raise 3 sets 12 Reps Superset Same as 2-0-2 Above





Chest Floor 3 sets 10-8-6 Superset Same 2-0-2 Press





Superset 3 Sets 10-8-6 2-0-2 T Bar Rows with Chest Floor Press





Biceps Dumbell Curl

3 sets

10-8-6

Superset Same as 302 Above





Superset Biceps Curls with Triceps Rope Pressdown

Triceps Rope Pressdown 3 sets

10-8-6 Superset

Same as 202 Above





Ball Knee Balance 2x10-15 sec per side Superset with prone Back



Prone Low 2 sets 4x5 second hold Superset Ball Balance Back





2 point plank 2 sets 20 second hold each side 45 secs rest



Side Plank 2 sets 30 sec. hold each side. 45 seconds rest



Core Strength Program

Exercise Sets Reps Rest Between sets

Advanced 3 sets 6-8 reps 45 seconds

Walkout





Back Extensions 3 sets 10-12 reps 45 seconds rest





Ball Knee Balance 2x10-15 sec per side Superset with Russian Twists



Russian Twists2 sets 8-10 each side Superset Ball Balance





Ball Pikes 2 sets 6-8 reps 45 seconds rest





Advanced Ball Plank 2 sets 20 second hold each side 45 secs rest



Supine Ball 1 Foot Balance 2 sets 4x5 second hold 45 secs rest

